Coachella Valley Integrated Regional Water Management Program Planning Partners

Thursday September 28th 10:00 a.m. – 12:00 p.m.

Coachella Valley Water District 75-515 Hovley Lane East Palm Desert, CA

AGENDA

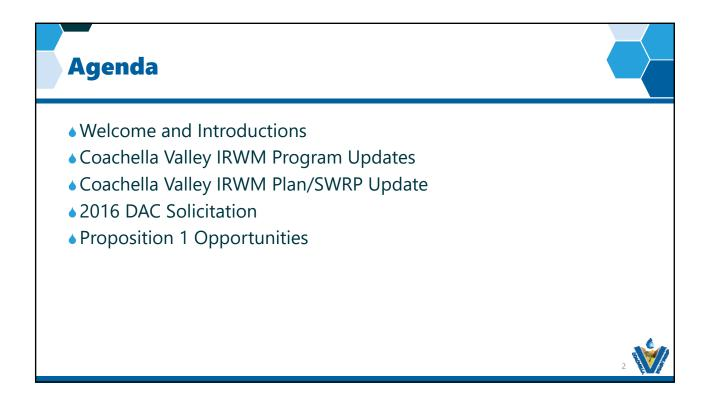
Meeting Objectives:

- A. Updates on Coachella Valley IRWM Program
- B. Kickoff of Coachella Valley Integrated Regional Water Management (IRWM) Plan/ Stormwater Resources Plan (SWRP) Update
- C. Updates on 2016 DAC Solicitation and New Grant Programs

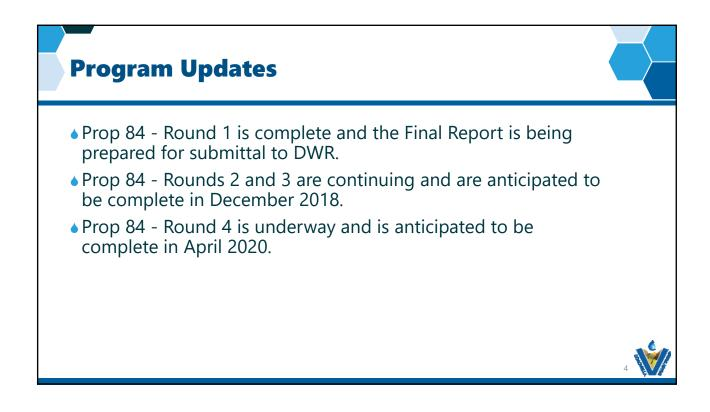
Agenda:

- 1. Welcome and Introductions
- 2. Coachella Valley IRWM Program Updates
- 3. Coachella Valley IRWM Plan/SWRP Update
 - a. Overview of SWRP & Storm Water Grant Program (SWGP)
 - b. Dot Exercise on Regional Priorities
 - c. Public Outreach and Involvement Plan
 - d. Potential Boundary Change
 - e. Stormwater Projects
- 4. 2016 DAC Solicitation
- 5. Proposition 1 Opportunities
 - a. Stormwater Grant Program Round 2
 - b. IRWM Implementation Round 1
 - c. Sustainable Groundwater Planning
- 6. Questions and Comments





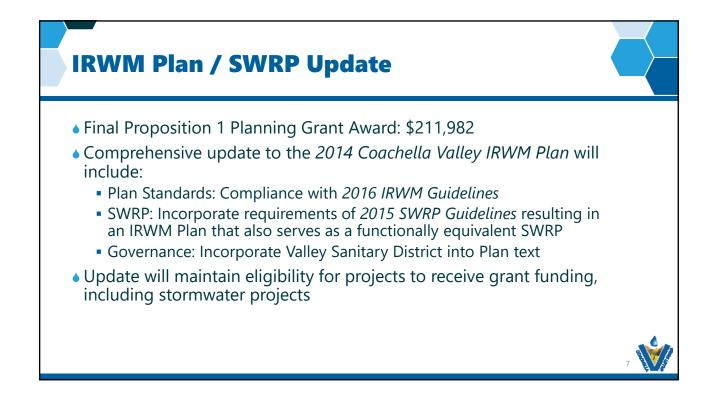


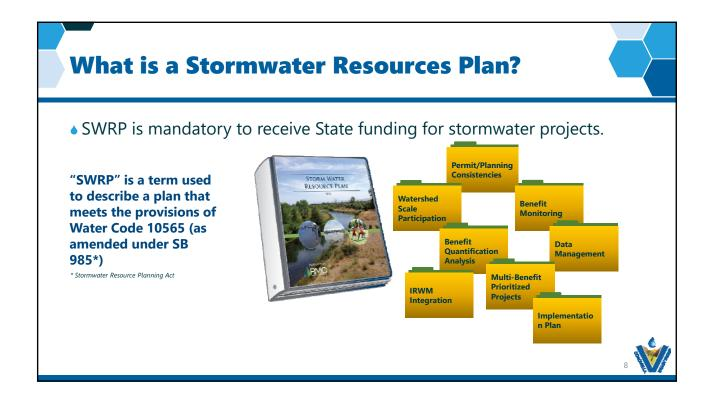



Program Success

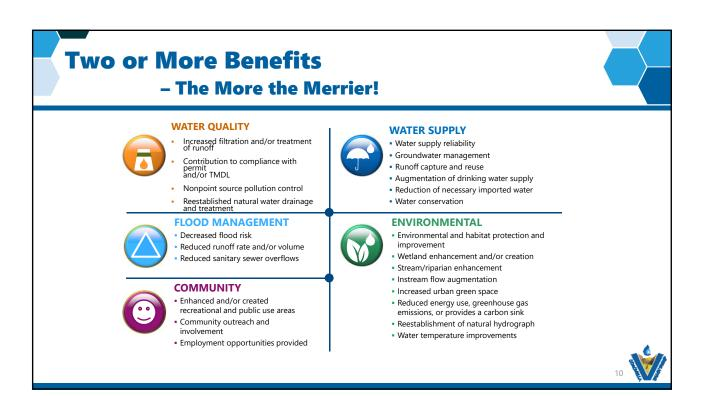
Grant Solicitation Name	Number of Projects Funded	Total Grant Award	Current Status
Planning Grant	1	\$1,000,000	Complete
DAC Outreach Grant	1	\$500,000	Complete
Implementation – Round 1	4	\$4,000,000	Nearing Completion (December 2017)
Implementation – Round 2	8	\$5,240,000	Underway
Implementation – Round 3	2	\$5,270,636	Underway
Implementation – Round 4	6	\$2,361,627	Underway
Proposition 1 Planning Grant	1	\$211,982	Award Finalized
Proposition 1 DAC Involvement	3	\$1,118,030	Tentative Award
TOTAL	26	\$19,490,293	









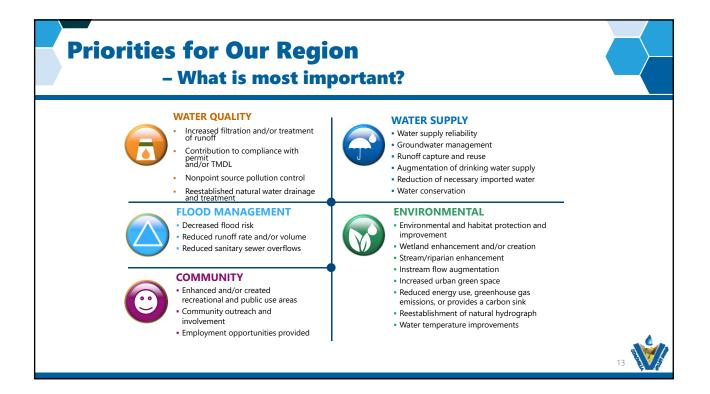


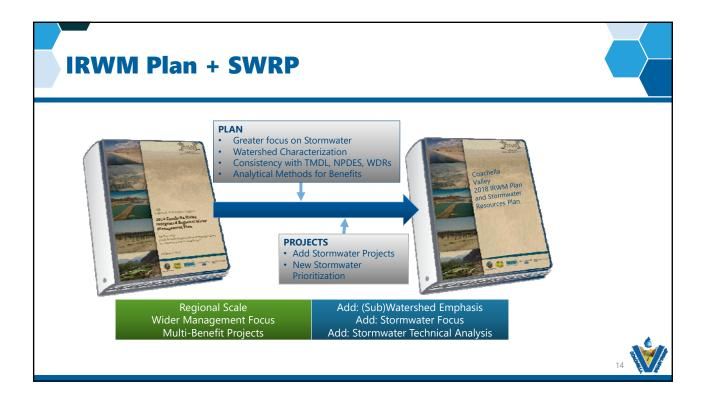


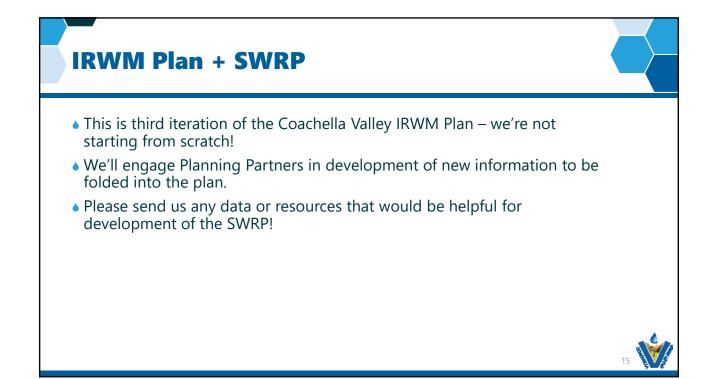
Fund	ed	Proi	ects

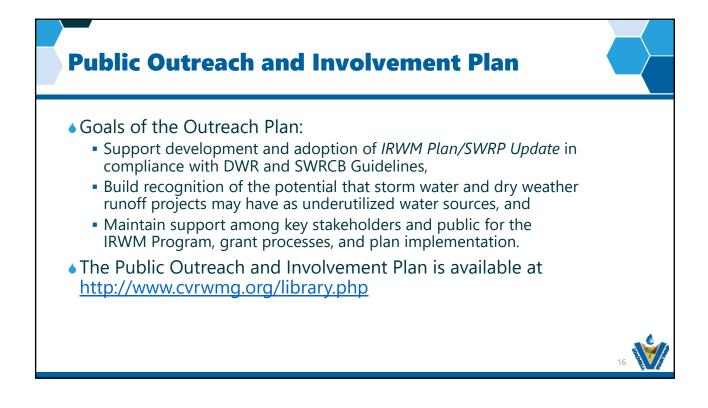
• Stormwater Projects Funded Under Round 1 (see handout)

FAAST	Project Number	County	Applicant	Proposal Title	R	Amount	Match Amount	Total Project Cost	Recommended Grant Award
35840	1	Humboldt	Trinklad Rancheria ³	Trinidad Harbor ASBS Storm Water Runoff Management and and Green Infrastructure Enhancement Project	5	1,138,561	\$ 131,250	\$ 1,259,831	\$ 1,138,581
36279	2	Humboldt	City of Trinidad ³	City of Trinklad Storm Water Management Improvement Project	5	4.030,502	\$ 448,350	\$ 4,478,852	\$ 4,030.502
36125	з	San Francisco	San Francisco Public Utilities Commission ¹	Baker Beach Green Street Project	\$	3,759,822	\$ 3,759,822	\$ 7,519,644	\$ 3,759,822
36519	4	San Mateo	City of Redwood City	Redwood City Sustainable Streets	8	608,099	\$ 644,482	\$ 1,252,561	\$ 606,099
36522	s —	San Mateo	City of San Mateo ¹	City of San Mateo Sustainable Streets and Parking Lot	\$	630,031	\$ 630,031	\$ 1,260,062	\$ 630,031
36399	6	San Mateo	City of Daty City	Vista Grande Drainage Basin Improvement Project	8	10,000,000	\$ 94,997,173	\$ 104,997,173	\$ 10,000,000
36506	7	Monterey	Monterey Regional Water Pollution Control Agency	MRWPCA and City of Salinas Storm Water Collection, Conveyance, Treatment and Reuse Project for the Salinas Region	5	10,000,000	\$ 15,593,735	\$ 25,593,735	\$ 10,000,000
35828	8	Monterey	City of Pacific Grove ³	Pacific Grove-Monterey ASBS Wet-Dry Weather Storm Water Capture and Diversion Project	\$	4,427,229	\$ 4,518,943	\$ 8,946,172	\$ 4,427,229
35821	9	Santa Barbara	City of Santa Maria	Main Street Subwatershed Improvement Project	\$	852,926	\$ 365,540	\$ 1,218,466	\$ 852,926
36308	10	Los Angeles	County of Los Angeles	East Los Angeles Sustainable Median Stormwater Capture Project	\$	2,000.000	\$ 11,401,642	s 13,401,642	\$ 2,000,000
36307	11	Los Angeles	County of Los Angeles	Gates Canyon Park Project	8	3,300,000	\$ 3,368,000	\$ 6,668,000	\$ 3,300,000
36305	12	Los Angeles	County of Los Angeles	Ladera Park Stormwater Capture Project	\$	4,835,000	\$ 4,835,000	\$ 9,670,000	\$ 4,835,000
34852	13	Los Angeles	City of Los Angeles ²	Tujunga Spreading Grounds Enhancement Project	8	10,000,000	\$ 9,581,918	\$ 19.581,918	\$ 7,000,000
35989	14	Los Angeles	City of Torrance	Walkwit Storm Water Capture and Groundwater Replenishment Basin Project	5	450,000	\$ 450,000	\$ 900,000	\$ 450,000
35813	15	Los Angeles	The Trust for Public Land	Central-Jofferson High Green Alley Network Storm Water Capture Project	s	2,400,000	\$ 1,142,700	\$ 3.542,700	\$ 2,400.000
36633	16	Los Angeles	Gity of Hermosa Beach ¹	Hermosa Beach Greenbell Infiltration Project	5	3,099,400	\$ 3,335,600	\$ 6,435,000	\$ 3,099,400









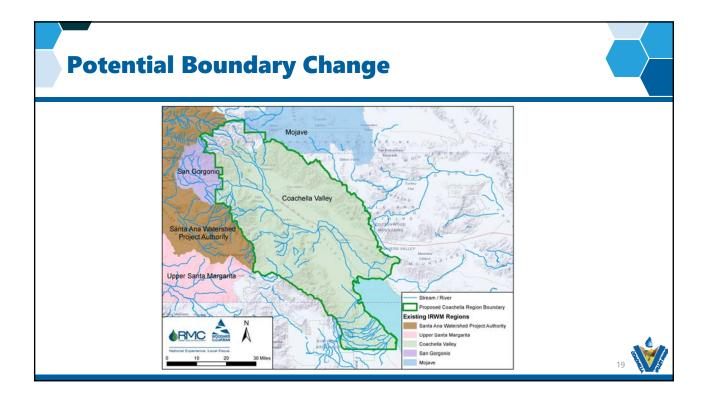
Public Outreach and Involvement Plan

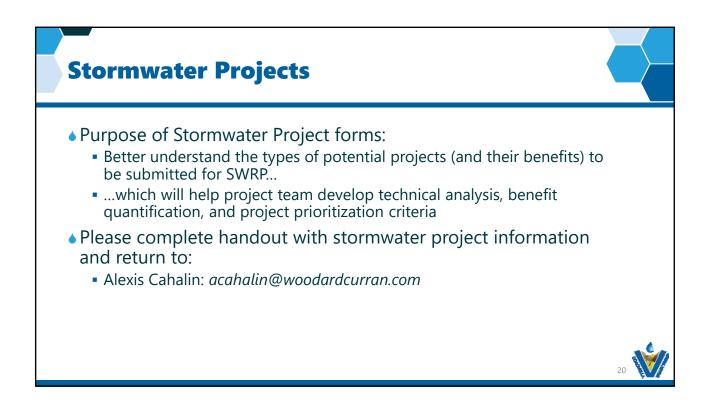
Activity	Anticipated Date	Discussion / Topic		
Website	Ongoing	Monthly updates		
Stakeholder email list, including DACs/EDAs	Ongoing	Regular updates/announcements, as needed		
Online Project Database (OPTI)	Ongoing	Always open for project proponents to add/edit projects and review other projects in region Online access to User guide		
Outreach Flyers	As Needed	To advertise meetings/workshops, Call for Projects, and release of IRWM Plan/SWRP Update		
Planning Partners	Sept 28, 2017	Kick-off IRWM Plan/SWRP Update Gather info on potential projects that will be submitted		
Planning Partners	January 2018	Discuss watershed characterization, Plan objectives, and scoring criteria Provide OPTI tutorial for next round of funding		
Call for Projects	February 2018	Open Call for Projects for inclusion in IRWM Plan/SWRP Update		
Planning Partners	March/April 2018	Export project list and scoring from OPTI Discuss benefits analysis/ calculator		
Public Workshop/ Planning Partners	May 2018	IRWM Plan/SWRP Update – Public Review Draft		
Public Comment Period	May – June 2018	Accept comments on Public Review Draft		
Planning Partners	September 2018	Present IRWM Plan/SWRP Update - Final	17	


Anticipated Schedule

Meeting/Item	Date	
Planning Partners Meeting	September 28, 2017	
Planning Partners Meeting	January 2018	
Call for SWGP & IRWM Projects	February 2018	
Planning Partners Meeting	March/April 2018	
Public Review Period	May 1 – June 1, 2018	
Planning Partners Meeting – Public Comments	Late May 2018	
Final IRWMP/SWRP	July 27	
Planning Partners Meeting – Present Final Plan	September 2018	

18




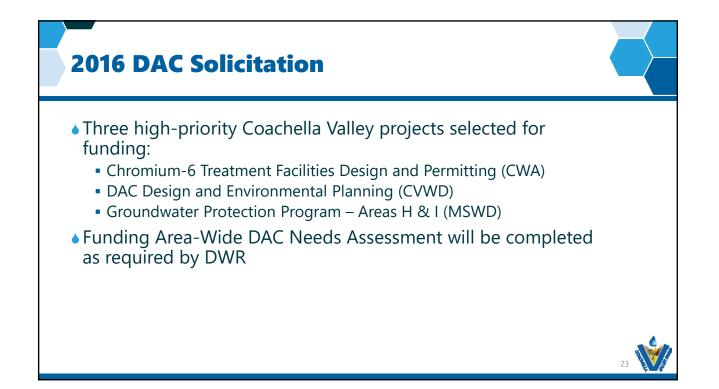




2016 DAC Solicitation

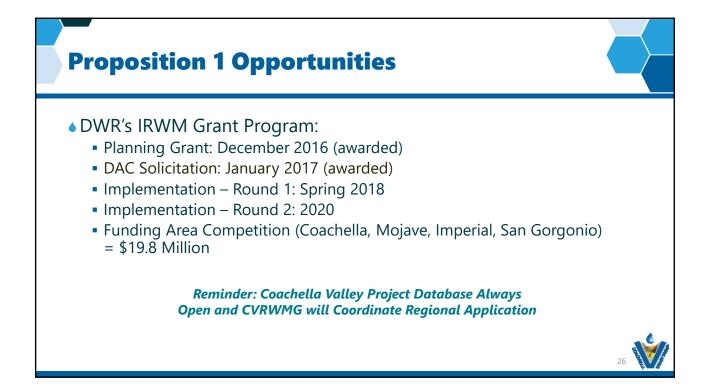
- Revised proposal was submitted to DWR in June
- DWR tentatively approved the CRFA DAC grant proposal: \$2,636,488
- Coachella Valley IRWM Region grant award: \$1,118,030

















		SWRP Benefits	Prioritization
		Increased filtration and/or treatment of runoff	
		Contribution to compliance with permit and/or TMDL	
	Wate	Nonpoint source pollution control	
		Reestablished natural water drainage and treatment	
	Jent (Decreased flood risk	
	Flood agen	Reduced runoff rate and/or volume	
		Reduced sanitary sewer overflows	
		Enhanced and/or created recreational and public use areas	
	2	Community outreach and involvement	
	8	Employment opportunities provided	
G		Water supply reliability	
	>	Groundwater management	
	Suppl	Runoff capture and reuse	
	<u> </u>	Augmentation of drinking water supply	
		Reduction of necessary imported water	
		Water conservation	
		Environmental and habitat protection and improvement	
		Wetland enhancement and/or creation	
	σ	Stream/riparian enhancement	
	ment	Instream flow augmentation	
	viron	Increased urban green space	
	S	Reduced energy use, greenhouse gas emissions, or provides a carbon sink	
		Reestablishment of natural hydrograph	
		Water temperature improvements	



Coachella Valley Stormwater Resources Plan Project Summary							
Organization							
Contact (Name, Email, Phone)							
Project Title							
Project Location							
Project Type							
Brief Project Description							
Project Benefits (Select All That Apply)	Water Supply Environmental	Water Quality	Flood Management				